Investment Update

SBS Wealth KiwiSaver Scheme Lifestages Auto Option age 65+* for the quarter ended 30 September 2024



What is the purpose of this update?

This document tells you how the Lifestages Auto Option age 65+ has performed and what fees were charged. The document will help you to compare the fund with other funds. SBS Wealth Limited prepared this update in accordance with the Financial Markets Conduct Act 2013. This information is not audited and may be updated.

This investment update was first made publicly available 29 October 2024

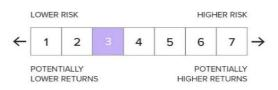
Description of this fund

This life cycle investment stage invests 30% in the SBS Wealth High Growth Fund and 70% in the SBS Wealth Income Fund, which is regarded as providing appropriate levels of risk and return for a person aged 65+.

Total value of the fund	\$10,034,134
Number of members in the investment option	289
The date the fund started	14 October 2015

What are the risks of investing?

Risk indicator for the Lifestages Auto Option age 65+:



The risk indicator is rated from 1 (low) to 7 (high). The rating reflects how much the value of the fund's assets goes up and down. A higher risk generally means higher potential returns over time, but more ups and downs along the way.

To help you clarify your own attitude to risk, you can seek financial advice or work out your risk profile at

www.sorted.org.nz/tools/investor-profiler.

Note that even the lowest category does not mean a risk-free investment, and there are other risks that are not captured by this rating.

This risk indicator is not a guarantee of a fund's future performance. The risk indicator is based on the returns data for the past 5 years. While risk indicators are usually relatively stable, they do shift from time to time. The risk indicator will continue to be updated in future fund updates.

See the product disclosure statement (PDS) for more information about the risks associated with investing in this fund.

How has the investment option performed?

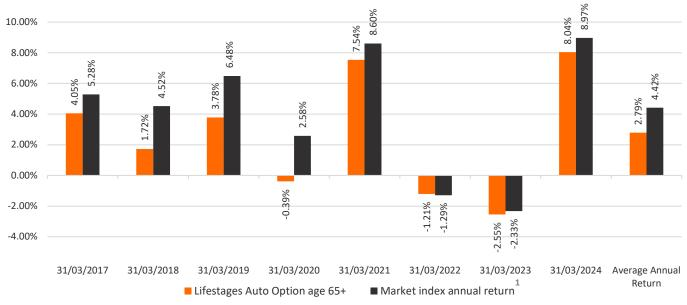
	Average over past five years	Past year	
Annual return	1.99%	11.37%	
(after deductions for charges and tax)	2.0070		
Annual return	2.85%	13.03%	
(after deductions for charges but before tax)			
Market index annual return	2.88%	13.56%	
(reflects no deductions for charges and tax)			

The market index annual return is based on a composite index, calculated using the target investment mix weightings of the underlying market indices that the fund invests into. The benchmark indices used for each asset class are defined in the Statement of Investment Policy and Objectives (SIPO).

Additional information about the market index is available in the SIPO on the offer register (search for SBS Wealth KiwiSaver Scheme) at **www.disclose-register.companiesoffice.govt.nz**.



Annual Return Graph



This shows the return after fund charges and tax for each year ending 31 March since the fund started. The last bar shows the average annual return since the fund started, up to 30 September 2024.

Important: This does not tell you how the investment option will perform in the future.

Returns in this update are after tax at the highest prescribed investor rate (PIR) of tax for an individual New Zealand resident. Your tax may be lower.

What fees are investors charged?

Investors in the Lifestages Auto Option age 65+ are charged fund charges. In the year to 31 March 2024 these were:

% of ne	et asset value
Total fund charges (estimated)	0.95%
Which are made up of -	
Total management and administration charges	0.95%
Including -	
Manager's basic fee	0.59%
Other management and administration charges ²	0.36%
Total performance-based fees	0.00%

Other Charges	Dollar amount per investor
Other charges	\$0.00

The percentage shown for the 'Other management and administration charges' includes an estimate of the fees and expenses incurred in the underlying funds in which the fund invests. Investors may also be charged individual action fees for specific actions or decisions (for example, for withdrawing from or switching funds). See the 'Other Material Information' document for the SBS Wealth KiwiSaver Scheme on the offer register (**www.disclose**-

register.companiesoffice.govt.nz) for more information about those fees.

Small differences in fees and charges can have a big impact on your investment over the long term.

Example of how this applies to an investor

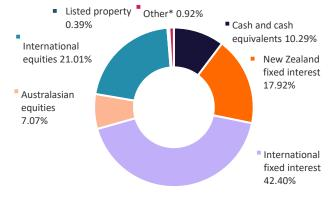
Hayley had \$10,000 in the fund at the start of the year and did not make any further contributions. At the end of the year, Hayley received a return after fund charges were deducted of \$1,303 (that is 13.03% of her initial \$10,000). This gives Hayley a total return after tax of \$1,137.00 for the year.



What does the investment option invest in?³

This shows the types of assets that the investment option invests in.

Actual investment mix



Target investment mix

Asset type	Allocation
Cash and cash equivalents	11.10%
New Zealand fixed interest	17.50%
International fixed interest	42.00%
Australasian equities	7.20%
International equities	22.20%

Top 10 investments

	ame	Percentage of fund net assets	Туре	Country	Credit rating (if applicable)
	imensional Global Bond Sustainability rust – NZD Class Units	17.93%	International fixed interest	AU	
	hares Global Aggregate Bond ESG UCITS IF NZD Hedged	17.15%	International fixed interest	IE	
3 Ha	arbour NZ Core Fixed Interest Fund	16.18%	New Zealand fixed interest	NZ	
	imensional Global Sustainability PIE Fund IZD Hedged)	10.35%	International equities	NZ	
	imensional Five-Year Diversified Fixed terest Trust - NZD Class	4.03%	International fixed interest	AU	
	imensional Two-Year Sustainability Fixed terest Trust – NZD Class Units	3.29%	International fixed interest	AU	
7 Ca	ash Deposit (ANZ Bank)	2.22%	Cash and cash equivalents	NZ	
	imensional Australian Sustainability PIE und	1.54%	Australasian equities	NZ	
9 Sc	chroder Global Emerging Markets Fund	1.42%	International equities	AU	
10 _{SE}	3S Bank 07/03/2029 6.14%	1.14%	New Zealand fixed interest	NZ	

The top 10 investments make up 75.25% of the net asset value of the investment option.

*Other includes infrastructure assets.

Currency hedging

As at 30 September 2024 the investment option has an exposure to foreign currency assets of 67.23%, of which 53.67% was hedged back to NZD. This means the fund's foreign currency exposure is 13.65%. More information on our currency hedging policy can be found in the SIPO on our website www.sbswealth.co.nz/kiwisaver-scheme/kiwisaver-scheme-document-library/.



Key personnel

This shows the directors and employees who have the most influence on the investment decisions of the investment option.

Name	Current position	Time in current position	Previous or other position	Time in previous or other position
Phil Ellison	Non-executive Director / Investment Committee member	2 years and 2 months	Founder and CEO, Finance Now Ltd	22 years and 1 month
Martin Pike	Chief Investment Officer	9 years and 0 months	National Manager, Investment Product & Services, AMP Financial Services	2 years and 4 months
Morne Redgard	Chief Executive Officer, SBS Wealth Limited	1 year and 4 months	Chief Customer Officer, Kiwi Wealth Ltd	1 year and 8 months
Mike Skilling	Non-executive Director / Investment Committee chairperson	8 years and 4 months	GM Business Financial Services & Private Banking, BNZ	8 years and 0 months
Derek Young	Chief Operating Officer	1 year and 2 months	Executive Director, Funds Administration New Zealand Ltd	19 years and 1 month

Further information

You can also obtain this information, the PDS for the SBS Wealth KiwiSaver Scheme, and some additional information from the offer register at www.disclose-register.companiesoffice.govt.nz.

Notes

- ¹ Note that market indices reflect no deduction for charges and tax.
- ² This covers expenses incurred in running the fund (e.g. accounting, audit, and regulatory compliance costs). This also covers the Supervisor's annual fee (for the services it provides) and an estimate of fees and expenses incurred by the underlying funds. GST will be included in some expenses, where applicable. Our estimates are made on the basis of reasonable assumptions about the ongoing level of fees and costs expected to be charged (taking into account the actual fees and costs as a percentage of average net asset value that were charged for the most recent scheme year). These fees are deducted from, and reflected in the unit price of the fund.
- ³ The investment option invests 30% in the SBS Wealth High Growth Fund and 70% in the SBS Wealth Income Fund. The actual investment mix, target investment mix, top 10 investments and currency hedging all reflect the assets invested proportionally in these SBS Wealth Funds.
- * This investment option was established in December 2022. Under the FMCA 2013 the historical returns contained in this document must reflect the disclosures that would have applied had the option been in existence when Lifestages Auto was established in 2015.

Contact information

Phone Email Web 0800 727 935 contact@sbswealth.co.nz sbswealth.co.nz

